# MARKET BRIEF ON KENYA



## Location

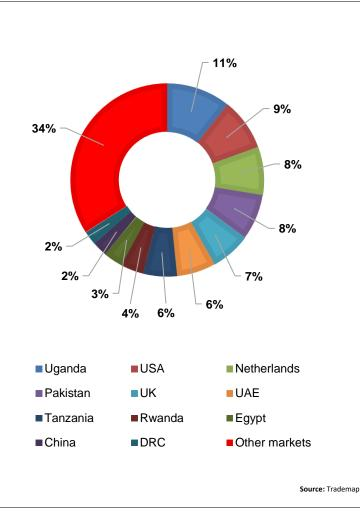
# Facts and Figures

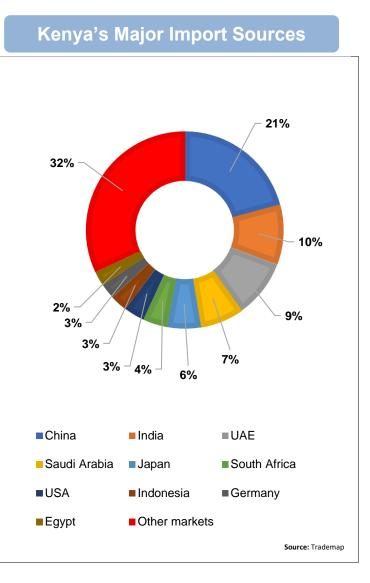
Central Isl Lodwar South Turkana	Marsabit National Park		
Mt Elgon Kitale Laikipi	la	Total Population	51,393,010
KISUITIU	nyuki Meru National Park	Area	580,367 km <sup>2</sup>
Lake Victoria	*Mt. Kenya To Nyeri Garissa	Time Zone	(GMT+3)
Hell's Gate	Dodoni	Capital City	Nairobi
Serengeti <sup>37</sup> Am	Nairobi South Kitul hbosell Tsavo	International Telephone Code	+254
National Park Crater * Arusha	East	Currency	Shilling (KES)
Ngorongoro Conservation Area	Moshi TsavoVoi Malindi INDIAN West OCEAN	Exchange Rate	1 USD = 108.497 KES
0 50 100 150 KM	ANIA	GDP	US\$ 87.9 Billion
U 50 100 150 MM	Copyright @ African Pride	GDP per capita	US\$ 1,710.51
	ocated in East Africa and bordered st, Ethiopia to the north, Somalia to		e 6.3%
east, Uganda to the west, T Ocean to the southeast.	Fanzania to the south, and the Inc	ian Ease of Doing Business (World	56/190
		Bank 2020)	
		Bank 2020) Inflation Rate	5.1%
Cities and Populatic	on	/	5.1% English and Swahili. Other regional tribes are Kikuyu, Luhya, Luo, Meru, Kalenjin and Kamba
Cities and Populatic	on Population	Inflation Rate Language	English and Swahili. Other regional tribes are Kikuyu, Luhya, Luo, Meru, Kalenjin and Kamba
		Inflation Rate	English and Swahili. Other regional tribes are Kikuyu, Luhya, Luo, Meru, Kalenjin and Kamba
City	Population	Inflation Rate Language	English and Swahili. Other regional tribes are Kikuyu, Luhya, Luo, Meru, Kalenjin and Kamba Common Market for Eastern and Southern
City Nairobi	Population           2,750,547	Inflation Rate Language	English and Swahili. Other regional tribes are Kikuyu, Luhya, Luo, Meru, Kalenjin and Kamba Common Market for Eastern and Southern Africa (COMESA), African Union, World Trade Organisation (WTO), East
City Nairobi Mombasa	Population           2,750,547           799,668	Inflation Rate Language	English and Swahili. Other regional tribes are Kikuyu, Luhya, Luo, Meru, Kalenjin and Kamba Common Market for Eastern and Southern Africa (COMESA), African Union, World Trade Organisation (WTO), East African community (EAC),
City Nairobi Mombasa Nakuru	Population           2,750,547           799,668           259,903	Inflation Rate Language	English and Swahili. Other regional tribes are Kikuyu, Luhya, Luo, Meru, Kalenjin and Kamba Common Market for Eastern and Southern Africa (COMESA), African Union, World Trade Organisation (WTO), East African community (EAC), International Conference
City Nairobi Mombasa Nakuru Eldoret Kisumu Thika	Population           2,750,547           799,668           259,903           218,446           216,479           200,000	Inflation Rate Language	English and Swahili. Other regional tribes are Kikuyu, Luhya, Luo, Meru, Kalenjin and Kamba Common Market for Eastern and Southern Africa (COMESA), African Union, World Trade Organisation (WTO), East African community (EAC), International Conference on the Great Lakes
City Nairobi Mombasa Nakuru Eldoret Kisumu Thika Malindi	Population           2,750,547           799,668           259,903           218,446           216,479           200,000           118,265	Inflation Rate Language	English and Swahili. Other regional tribes are Kikuyu, Luhya, Luo, Meru, Kalenjin and Kamba Common Market for Eastern and Southern Africa (COMESA), African Union, World Trade Organisation (WTO), East African community (EAC), International Conference on the Great Lakes Region (ICGLR),
City Nairobi Mombasa Nakuru Eldoret Kisumu Thika Malindi Kitale	Population           2,750,547           799,668           259,903           218,446           216,479           200,000           118,265           75,123	Inflation Rate Language	English and Swahili. Other regional tribes are Kikuyu, Luhya, Luo, Meru, Kalenjin and Kamba Common Market for Eastern and Southern Africa (COMESA), African Union, World Trade Organisation (WTO), East African community (EAC), International Conference on the Great Lakes Region (ICGLR), Intergovernmental
City Nairobi Mombasa Nakuru Eldoret Kisumu Thika Malindi	Population           2,750,547           799,668           259,903           218,446           216,479           200,000           118,265	Inflation Rate Language	English and Swahili. Other regional tribes are Kikuyu, Luhya, Luo, Meru, Kalenjin and Kamba Common Market for Eastern and Southern Africa (COMESA), African Union, World Trade Organisation (WTO), East African community (EAC), International Conference on the Great Lakes Region (ICGLR),

# Kenya's Trade with the World



Kenya's Major Export Destinations





## Kenya's Major Export Products

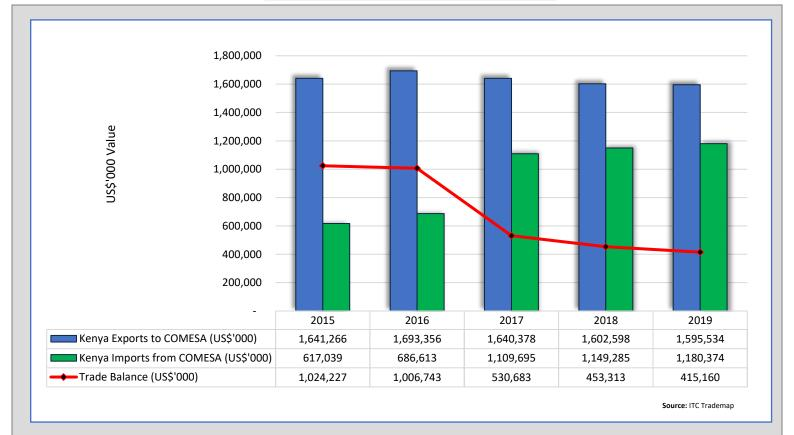
## Kenya's Major Import Products

- Black fermented tea
- Fresh cut roses
- Medium oils and preparations, of petroleum
- Coffee (excluding roasted and decaffeinated)
- Titanium ores and concentrates
- Fresh or dried avocados
- Medicaments
- Fresh cut flowers
- Fresh or dried macadamia nuts, shelled
- Men's or boys' trousers
- Cigarettes, containing tobacco
- Disodium carbonate
- Pineapples
- Crude palm oil
- Unrooted cuttings and slips
- Flat products of iron or non-alloy steel
- Fresh or chilled vegetables
- Fresh, chilled or frozen meat of goats
- Soap
- Zirconium ores and concentrates
- Fresh or chilled beans

#### • Medium oils

- Light oils and preparations, of petroleum
- Wheat and meslin
- Crude palm oil
- Medicaments
- Flat-rolled products of iron or non-alloy steel
- Motor cars and other motor vehicles principally designed for the transport of persons ...
- Semi-milled or wholly milled rice
- Semi-finished products of iron or non-alloy steel
- · Worn clothing and clothing accessories, blankets
- Dredgers
- Butanes, liquefied
- Raw cane sugar, in solid form
- Motorcycles
- Cane or beet sugar

## **COMESA-Kenya Trade**



# Kenya's Major Exports to COMESA

- Tea (flavoured and unflavoured)
- Palm oil and its fractions
- Cigarettes of tobacco
- Flat-rolled products of iron or non-alloy steel
- Medicaments
- Petroleum oils (excluding crude)
- Sugar confectionery
- Packaging materials plastic and paper
- Salts, incl. table salt and denatured salt
- Food preparations
- Soap

## Kenya's Major Imports to COMESA

- Cane or beet sugar
- Milk and cream, not concentrated
- Mixtures of odoriferous substances and mixtures, incl. alcoholic solutions
- Unmanufactured tobacco
- Toilet or facial tissue stock, towel or napkin stock
- Sanitary towels (pads) and tampons
- Grain sorghum
- Monitors and projectors
- Milk and cream, concentrated or containing added sugar r
- Petroleum oils (excluding crude)
- Organic surface-active agents (excluding soap)
- Oilcake and other solid residues

## International Markets that Kenya can target and supply

According to Export Potential Map, the markets with greatest potential for Kenya's exports of all products are Netherlands, United States of America and Pakistan.

	Market	Products with potential
1)	Netherlands	<ul> <li>Cut flowers &amp; buds, fresh</li> <li>Avocados, fresh or dried</li> <li>Unrooted cuttings &amp; slips</li> </ul>
2)	United States of America	<ul> <li>Black tea, packings</li> <li>Cut flowers &amp; buds, fresh</li> <li>Coffee, not roasted, not decaffeinated.</li> </ul>
3)	Pakistan	<ul> <li>Black tea, packings</li> <li>Nuts</li> <li>Palm oil (excl crude) &amp; fractions</li> </ul>
4)	Uganda	<ul> <li>Portland cement,</li> <li>Flat products of iron or non-alloy steel</li> <li>Flat-rolled products of iron or non-alloy steel.</li> </ul>

## **Important Contacts**

#### Kenya Association of Manufacturers

P O Box 30225-00100-Nairobi, Kenya Te:+254 20 3746007, Fax: +254 20 374 60 28 Email: info@kam.co.ke Website: <u>https://kam.co.ke/</u>

#### Kenya Export Promotion Council

1st and 16th Floor Anniversary Towers, University Way P.O. Box 40247 00100 GPO Nairobi Tel. +254 20 222 8534-8 Mobile: +254 722 205 875; 734 228 534 Fax: +254 20 222 8539; 221 8013 E-mail: <u>chiefexe@epc.or.ke</u> Web: <u>http://epckenya.org/</u>

#### Kenya Investment Authority

Block D Kenya Railways Headquarters Premises 4th Flr, Workshop Rd, Nairobi Central P.O. Box: 55704-00200 City Square Tel: +254- 20 2221401 Fax: +254 20 2243862 E-mail: <u>info@investmentkenya.com</u> Website: <u>http://www.investmentkenya.com</u>

#### Kenya National Chamber of Commerce & Industry

Mariam Plaza, 1st Floor Suite 102 Opp G4S Nakumatt Likoni Tel: +254 41 2316161; 751 373343 E-mail: <u>info@kenyachamber.co.ke</u> Website: <u>http://www.kenyachamber.co.ke/</u>

#### Ministry of Industrialization, Trade & Enterprise Development

Social Security House, BLOCK 'A' P.O. BOX 30547-00100 Kenyatta Avenue NAIROBI Tel 00 254-20-2731531/2-44 Fax 00-254-20-E-mail : <u>cs.moied@gmail.com</u> Website: <u>www.industrialization.go.ke</u>

### State Department for Trade - Ministry of Industry, Trade and Cooperatives

P.O. Box 30430-00100 NAIROBI Kenya Tel: +254 20 310983, 315008 Fax: +254 20 3313600 Email: <u>psfortrade@gmail.com</u> *Disclaimer:* The designations employed and the presentation of material in this publication do not imply the expression of any opinions whatsoever on the part of the Secretariat of CBC concerning the legal status of any country, territory, city or area, or its authorities or concerning the delimitation of its frontiers or boundaries.

Although CBC has gone to great lengths to make sure the information in this report is accurate, it cannot guarantee that the information is complete and updated. Due to no-availability of data in some instances, estimates have been used. CBC is therefore not liable for any opinions or information in this report.